

FORD FOCUS ST MOTOR MOUNTS **INSTALLATION MANUAL**

www.boombaracing.com

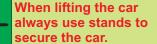
TOOLS REQUIRED

Set of car stands M15 socket wrench M15 box wrench

T30 Torx bit M13 socket wrench M13 box wrench

MATERIALS REQUIRED

None





Remove the splash pan bottom lip.



Remove the splash pan.



Remove the exhaust support bracket
















Remove the exhaust support bracket.













Remove the wishbone rear bolt.



Remove the factory torque arm.



Install the Boomba motor mount.




nstall the Boomba wishbone mount. Hand tighten mounting bolts.











Install the splash pan bottom lip.

